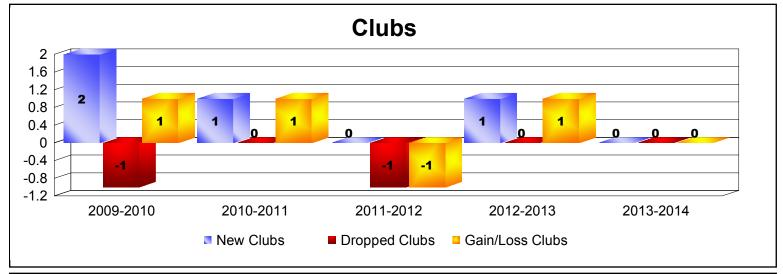
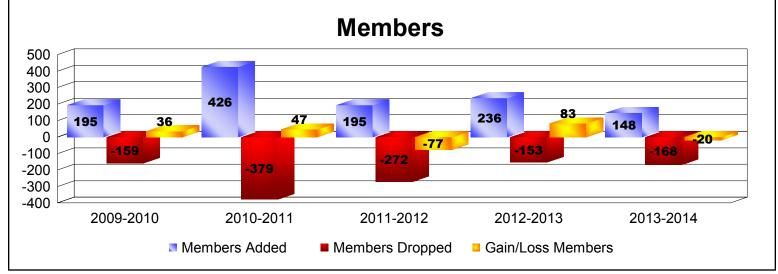
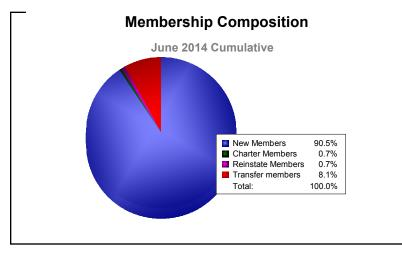
District 114 O

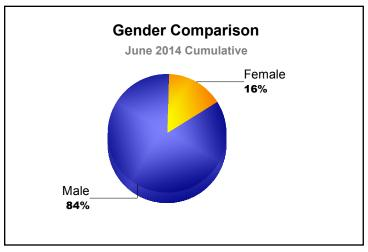
As of June 2014 Cumulative

Year	New Clubs	Dropped Clubs	Gain/ Loss Clubs	New Members	Charter Members	Reinstate Members	Transfer Members	Total Member Added	Total Members Dropped	Gain/ Loss Members
2009-2010	2	-1	1	133	45	16	1	195	-159	36
2010-2011	1	0	1	395	23	0	8	426	-379	47
2011-2012	0	-1	-1	167	11	5	12	195	-272	-77
2012-2013	1	0	1	182	27	3	24	236	-153	83
2013-2014	0	0	0	134	1	1	12	148	-168	-20
Average	1	0	0	202	21	5	11	240	-226	14









MBR0065 Page 1 of 1 9/2/2014 12:29:53PM